











Session Overview

- 1. Introduction & Welcome
- 2. Purpose of the Program
- 3. Applying for and Receiving a Grant
- 4. Teen Volunteer Recruitment
- 5. Project Implementation: Expectation v
 Reality
- 6. Tips and Resources
- 7. Lessons Learned
- 8. Where we're at
- 9. Key Takeaways
- 10. Questions



What is 'Memories of Milton?'

A local history project with a number of aims, including to:

- 1. Capture vital personal accounts of Milton's history
- 2. Create and maintain a digital repository of memories
- 3. Enhance the IT skills and knowledge of seniors
- 4. Promote the intergenerational transfer of knowledge/develop intergenerational relationships

 **Memories of

Milton


5. Provide teen volunteer opportunities and skills development

CONNECTING PEOPLE, IDEAS AND INFORMATION

Getting the Grant

Six key steps to success:

- 1. Obtain the grant information
- 2. Read the Funding Criteria
- 3. Formulate your idea/s
- 4. Connect with the grant providers
- 5. Write; re-connect; refine
- 6. Submit & Keep your Fingers Crossed



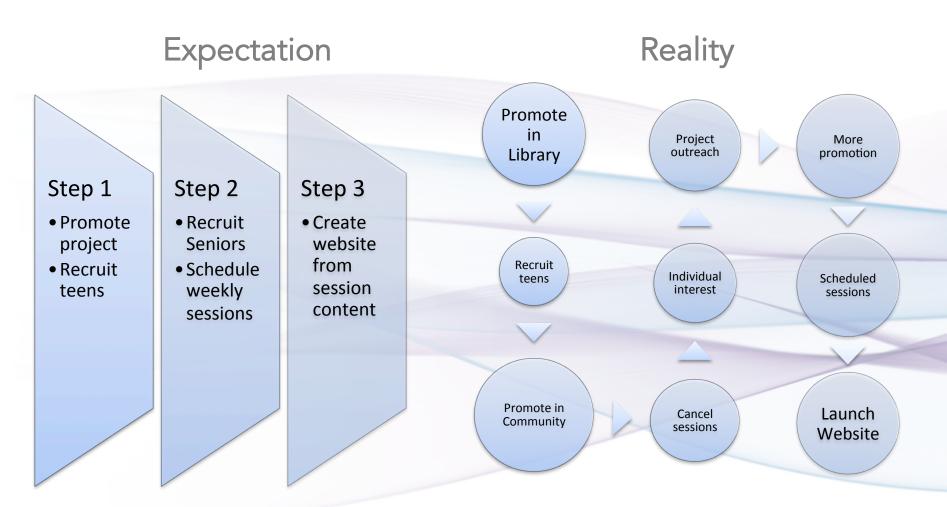
Teen Volunteer Recruitment

Teen Advisory Group (TAG)

- 1. Promote
- 2. Apply
- 3. Interview
- 4. Select
- 5. Train



Expectation vs. Reality



Lessons Learned

- Time of Year
- Conflicting teen/senior schedule
- Large time commitment
- 'Boring' memories
- Flexibility is key
- Seek help from within the library



Partnerships

- Community Contacts:
 - Local Retirement Communities
 - Horticultural Society
 - Rotary Club
 - Lions Club
 - Local Arts Society
 - Local Legion
 - Local Historical Society
 - Local Senior's Activity Centre
- Continued Follow-up is Crucial



Technology

- Laptops and Tablets
- iMac
 - Garageband Software
- Blue yeti USB Microphone
 - With pop filter attachment
- Epson V800 Scanner












Where we're at

Memories of Milton

- Ongoing project
- Ongoing additions to the website
- Currently usingOmeka CMS



RECENTLY ADDED ITEMS Picking up House from CPR Picking up the logs for their home that was delivered from British Columbia by the Canadian Pacific Railway Jim, Larry and Carl on Boom Truck View All Items

NOURISHING GROWING MINDS

Key Takeaways

- 1. Identify Grant Opportunity & connect with grant funders
- 2. Write, re-connect, refine: Submit
- 3. Promote
- 4. Consider timelines carefully
- 5. The importance of Stories
- 6. Choose the right web platform



Feel free to contact us at:

Katrina Mitchell
Memories of Milton Project Coordinator
katrina.mitchell@mpl.on.ca

Mark Williams
Deputy Chief Librarian
mark.williams@mpl.on.ca



